

Economic Impact Analysis

TRAVIS AFB, CA

FISCAL YEAR 2024











Dear Travis AFB Partners,

Travis Air Force Base remained at the forefront of global mobility, humanitarian relief, and power projection in 2024. Whether refueling fighters over the Pacific, executing high-profile airlift missions, or providing life-saving medical care, Team Travis continues to deliver—anytime, anywhere.

As Air Mobility Command's only installation operating the C-5 Super Galaxy, C-17 Globemaster III, and KC-46 Pegasus, we execute all four core mobility missions—airlift, air refueling, aeromedical evacuation, and contingency response—with unmatched precision. David Grant Medical Center, the Air Force's largest inpatient medical facility, continues to serve as a critical medical readiness platform, caring for over 276,000 beneficiaries across Northern California while training the next generation of military medical professionals.

In 2024, Team Travis:

- Executed 4,148 sorties, moving 15,600 tons of cargo and offloading 5.65 million pounds of fuel to keep our joint and coalition partners in the fight.
- ➤ Led innovation by launching AMC's first FAA-certified sUAS maintenance inspection program, setting the standard for six other installations and saving 7,000 hours of maintenance time annually.
- > Strengthened medical readiness by securing Core Casualty Receiving Facility designation for DGMC, ensuring we have the resources and capability to treat our warfighters and military-connected population when it matters most.
- > Invested in infrastructure by executing a \$138M runway revitalization and \$17M ramp reconstruction, ensuring Travis remains the cornerstone for air mobility for years to come.
- Worked with community leaders to lay the foundation for a \$125M project to expand Taxiway November. Once completed, this project will increase aircraft launch throughput by 320%, ensuring we can project and connect the Joint force faster than ever.
- ➤ Generated \$3.7B in economic impact, cementing Travis' role as a key part of Solano County's economic and community landscape.

None of this happens alone. Our community partnerships are essential to our success. From emergency response coordination to shared infrastructure investments, we are stronger because of the relationships we've built with our local leaders and partners. As we look to the future—with KC-46 expansion, weapons school integration, and continued medical readiness advancements—Travis AFB remains a cornerstone of U.S. power projection and rapid global response. Thank you for your continued support of our mission and our people.

We look forward to working together to make 2025 another year of impact, and partnership.


JAY A. JOHNSON, Colonel, USAF Commander, 60th Air Mobility Wing

PATRICK L. BRADY-LEE, Colonel, USAF Commander, 349th Air Mobility Wing

JASON R. HERRING, Colonel, USAF Commander, 621st Contingency Response Wing

| FY24 ECONOMIC IMPACT ANALYSIS | |
|--|-------------|
| TABLE OF CONTENTS | |
| <u>TITLE</u> | <u>PAGE</u> |
| PART I: FOREWORD | |
| Executive Summary (Financial) | 1 |
| Executive Summary (Non-Financial) | 2 |
| PART II: TRAVIS ECONOMIC IMPACT | |
| Annual Gross Payroll | 3 |
| Construction, Contracts, and Expenditures for Materials, Equipment, Supplies, and Services | 4 |
| Estimated Number of Indirect Jobs Created & Dollar Value of Jobs Created | 5 |
| PART III: EIA COMPARATIVE ANALYSIS | |
| Comparative Analysis | 6 |
| PART IV: TRAVIS ASSETS | |
| Personnel | 7 |
| Capital Assets | 8 |
| Value of Resources and Expenditures | 9 |
| PART V: ORGANIZATIONAL LISTINGS | |
| Organizations | 11-15 |
| PART VI: DEMOGRAPHICS & SUPPLEMENTS | |
| Demographics | 16 |
| Definitions/Abbreviations | 22 |
| Availability of Information | 23 |

FOREWORD



PART I

FY24 EXECUTIVE SUMMARY

As of: 30 September 2024

| | DIREC | T MULTIPLER |
|--|-----------------|-------------|
| PAYROLL | \$1,291,230,262 | 1.0886 |
| CONSTRUCTION AND SERVICES | \$505,974,207 | 1.8766 |
| LOCALLY PROD/GOODS & SERVICES (EX | \$293,249,410 | 1.8193 |
| LOCAL PURCH PROD ELSEWHERE (EXP) | \$163,698,559 | 1.6854 |
| OTHER SPENDING (LODGING) | \$20,502,587 | 1.0000 |
| SUB TOTAL | \$2,274,655,024 | |
| Annual Dollar Value of Jobs Created | \$1,487,354,041 | |
| Impact to Economic Output | 3,762,009,064 | 13,136 |
| INDIRECT MULTIPLER | 11,532 | 24,668 |
| Indirect Jobs impact based on average salary | \$1,181,476,464 | |

FY24 EXECUTIVE SUMMARY

(Financial)

As of: 30 September 2024

| APPROPRIATED FUND PAYROLL | |
|---|-----------------|
| Military | \$754,605,170 |
| General Schedule/Wage Grade | \$158,916,120 |
| General Schedule/Wage Grade, Other (includes DeCA/VA) | \$64,202,995 |
| TOTAL: | \$977,724,286 |
| NON-APPROPRIATED FUND (NAF) AND OTHER CIVILIAN PAYROLL, incl Retirees | |
| Non-appropriated Fund | \$14,180,488 |
| Army Air Force Exchange Service (AAFES), Base Exchange | \$10,935,909 |
| Private Business/Contractors/Retirees | \$288,389,579 |
| TOTAL: | \$313,505,976 |
| CONSTRUCTION AND SERVICES | |
| Total Construction | \$220,152,802 |
| Total Contracts/Procurement | \$95,199,530 |
| Commissary/Base Exchange | \$24,583,605 |
| Health | \$162,334,963 |
| Education | \$3,703,307 |
| Temporary Duty (Lodging) | \$20,502,587 |
| TOTAL: | \$526,476,794 |
| MATERIALS, EQUIPMENT, SUPPLIES, PETROLEUM | |
| General Support Supply and Equipment (GSD & MSD) | \$216,545,105 |
| Transportation Equip (Aircraft Parts) | \$163,698,559 |
| Medical Supply and Equipment (includes WRM) | \$76,704,305 |
| TOTAL: | \$456,947,969 |
| TOTAL ECONOMIC IMPACT FOR FY24 | |
| Total Payroll: | \$1,291,230,262 |
| Total Expenditures: | \$983,424,763 |
| Estimated Annual Dollar of Value of Jobs Created | \$1,487,354,041 |
| TOTAL ECONOMIC IMPACT: | \$3,762,009,065 |

FY24 EXECUTIVE SUMMARY

(Non-Financial)

As of: 30 September 2024

| PERSONNEL | |
|----------------------|--------------|
| Active Duty Military | 7,520 |
| Air Force Reserve | 2,384 |
| Dependents | 6,581 |
| Civil Service | 2,412 |
| Other Civilians | <u>1,020</u> |
| TOTAL: | 19,917 |

| ASSETS | |
|---|---------------|
| Land (Acres) | 6,445 |
| Buildings (Units/Sq Ft) | 420/6,623,600 |
| Housing (Privatized Units) | 1,272 |
| Dormitories (Bldgs/Units/Capacity) | 17/1212/1212 |
| Temporary Quarters (Bldgs/Units/Capacity) | 17/560/843 |
| Computers (Units) | 11,938 |
| Cell Phones/Pagers (Units) | 484 |
| Vehicles (Units) | 729 |
| C-5 (Assigned) | 18 |
| KC-10 (Assigned) | 24 |
| C-17 (Assigned) | 13 |

ECONOMIC IMPACT



PART II

FY24 Annual Gross Payroll

As of: 30 September 2024

| Appropriated Fund, Military | Living On-base | Living Off-base | Total |
|--|----------------|-----------------|-----------------|
| Active Duty Air Force | \$31,316,791 | \$659,249,614 | \$690,566,405 |
| Active Duty Navy/Marines | \$0 | \$965,198 | \$965,198 |
| Active Duty Army | \$269,156 | \$298,710 | \$567,866 |
| Air Force Reserve ¹ | \$0 | \$62,505,701 | \$62,505,701 |
| TOTAL: | \$31,585,947 | \$723,019,223 | \$754,605,170 |
| Appropriated Fund, Civilian | | | |
| General Schedule/Wage Grade | | | \$158,916,120 |
| General Schedule/Wage Grade, Other (includes DECA) | | | \$32,681,573 |
| Veteran's Affairs Outpatient Clinic | | | \$15,187,594 |
| TOTAL: | | | \$206,785,288 |
| Non-Appropriated Fund and AAFES Employees | | | |
| Civilian NAF | | | \$14,180,488 |
| Base Exchange | | | \$10,935,909 |
| TOTAL: | | | \$25,116,397 |
| Non-Appropriated Corporation/Contract Personnel | | | |
| Veteran's Affairs Outpatient Clinic (non-GS) | | | \$16,333,828 |
| Traid/Trans Alert | | | \$1,165,563 |
| The Boeing Company ² | | | \$0 |
| Pride Industries | | | \$4,980,933 |
| Cymstar | | | \$3,162,426 |
| Facilities Services Management, Inc. | | | \$7,452,588 |
| Vertex Aerospace | | | \$1,868,307 |
| TOTAL: | | | \$34,963,645 |
| Non-Appropriated Private Businesses on Base | | | |
| Travis Credit Union ³ | | | \$600,000 |
| Armed Forces Bank | | | \$0 |
| United States Post Office | | | \$120,000 |
| Balfour Beatty Communities | | | \$1,690,660 |
| TOTAL: | | | \$2,410,660 |
| TOTAL ANNUAL PAYROLL 4: | | | \$1,023,881,159 |

- 1. AFRC included active duty, AGRs, and Non-Extended Active Duty Reserve
- 2. Salary info not available since FY19 FY24 data;
- 3. FY24 data; amounts received from Mr. Evalle, mentioned changes to personnel
- 4. Total annual payroll excludes the Retirees info amount of \$251,015,273

FY24 CONSTRUCTION, CONTRACTS, AND EXPENDITURES FOR MATERIALS, EQUIPMENT, SUPPLIES AND SERVICES

As of: 30 September 2024

| Construction | Expenditures |
|--|----------------------|
| Reserve Military Construction (O&M) | \$7,289,765 |
| O&M Construction | \$135,391,671 |
| O&M Minor Construction ¹ | \$0 |
| O&M Demolition ¹ | \$0 |
| O&M Design | \$899,254 |
| TWCF Construction | \$17,483,306 |
| TWCF Minor Construction ¹ | \$0 |
| TWCF Design ¹ | \$0 |
| Environmental Projects | \$165,000 |
| Non-Appropriated Fund Construction | <u>\$58,923,807</u> |
| TOTAL: | \$220,152,802 |
| Contracts and Procurement | |
| Services Contracts ² | \$82,084,955 |
| Commodities/Supplies | <u>\$13,114,575</u> |
| TOTAL: | \$95,199,530 |
| Commissary, BX, Health, Education and TDY Expenditures | |
| Commissary | \$9,040,284 |
| Base Exchange/NAF Retail | \$15,543,321 |
| Health (TRICARE – Govt's cost only) ³ | \$69,122,699 |
| Health (contracted cost) | \$93,212,264 |
| Education | \$3,703,307 |
| Temporary Duty Lodging ⁴ | <u>\$20,502,587</u> |
| TOTAL: | \$211,124,462 |
| General Support Supplies, Equipment, Petroleum | |
| General Support Division ⁵ | \$33,781,513 |
| Materiel Support Division ⁵ | \$182,763,592 |
| Medical Supply Purchases ⁶ | \$71,555,531 |
| Medical Equipment Purchases ⁶ | \$5,148,774 |
| Petroleum products Manufacturing | \$163,698,559 |
| TOTAL: | <u>\$456,947,969</u> |
| TOTAL ANNUAL EXPENDITURES: | \$983,424,763 |

- 1. No projects for FY22
- 2. Service contracts info provided by 60th CONS
- 3. Increased cost on purchased care-all of the operating rooms have been completed (half of the rooms were under renovation previously)
- 4. Increase on Temporary Duty/Travel. Amount is based on on-base and off-base TDY bed-nights provided by base Lodging office which includes VQ, business suites and TLF accommodations. Total amount is based on formula according to AFMAN 65-506 Economic Analysis, dated 6 September 2019
- 5. Increase in amount of General Support Division Material Support Division
- 6. Medical equipment and medical equipment puchase: replaced some medical equipments at EOY due to end of life cycle

ESTIMATED NUMBER OF INDIRECT JOBS CREATED & DOLLAR VALUE OF JOBS CREATED

As of: 30 September 2024

| Personnel Type | Travis AFB Jobs | x Multiplier | Indirect Impact |
|---|-----------------|--------------|-----------------|
| Active Duty Military | 7,520 | 1.0886 | 8,186 |
| Reserve Military | 2,384 | 1.0886 | 2595 |
| Civil Service | 2,412 | 1.0886 | 2,626 |
| Other Civilians/Contractors | 1,020 | 1.0886 | 1,110 |
| TOTAL: | 13,336 | | 14,518 |
| | | | |
| Average Annual Pay for Vallejo-Fairfield-Napa, CA: (Solano/Napa Counties) | | | \$102,452 |
| | | | |
| Estimated Annual Dollar Value of Jobs Created: | | | \$1,487,354,041 |

Notes:

Data Source: Used New Tool Multipliers provided

Mulitpliers: Indirect Job Multipliers for Air Force Installations based on location

Average Annual Pay: Updated from the New Tool output; Regional Average Annual Mean Wage

EIA SUMMARY & COMPARATIVE ANALYSIS



PART III


EIA Comparative Analysis

As of: 30 September 2024

| ASSETS | FY21 | FY22 | FY23 | FY24 | FY24 DIFF |
|---|------------------|------------------|------------------|------------------|-----------------|
| Land (Acres) on Travis AFB | 6,689 | 6,689 | 6,689 | 6,689 | 0 |
| Land (Acres) Off-site | 346 | 346 | 346 | 346 | 0 |
| Buildings (Number/Sq ft) | 426/6,557,637 | 420/6623/600 | 420/6623/600 | 420/6,623,600 | -6/65,963 |
| Housing (Units) | 1,278 | 1,278 | 1,278 | 1,278 | 0 |
| Dormitories (Bldgs/Capacity) | 17/1,212 | 17/1,212 | 17/1,212 | 17/1,212 | 0 |
| Temp Quarters (Bldgs/Capacity) | 17/844 | 17/843 | 17/843 | 17/843 | 0 |
| Computers (Units) ¹ | 12,926 | 10,484 | 11,614 | 11,855 | 241 |
| Cell Phones/Wifi Data ² | 688 | 754 | 460 | 765 | 305 |
| Vehicles (Units) | 764 | 771 | 800 | 729 | -71 |
| C-5 (USAF, assigned) | 18 | 18 | 18 | 18 | 0 |
| KC-46 (USAF, assigned) | | | 0 | 9 | 9 |
| C-17 (USAF, assigned) | 13 | 13 | 13 | 13 | 0 |
| PERSONNEL | | | | | |
| Active Duty Military | 6,854 | 7,276 | 7,572 | 7,520 | -52 |
| Air Force Reserve | 2,938 | 2,664 | 2,701 | 2,384 | -317 |
| Dependents | 13,693 | 5,575 | 6,567 | 6,581 | 14 |
| Civil Service | 1,872 | 1,759 | 1,741 | 2,412 | 671 |
| Other Civilians | <u>1,211</u> | <u>1,165</u> | <u>1,086</u> | <u>1,020</u> | -66 |
| TOTAL: | 26,568 | 18,439 | 19,667 | 19,917 | 250 |
| ADDITIONAL INFORMATION | | | | | |
| Total Gross Payroll ³ | \$748,703,768 | \$1,060,135,740 | \$955,953,095 | \$1,023,881,159 | \$67,928,064 |
| Total Value of Resources ⁴ | \$15,303,482,764 | \$15,925,928,295 | \$15,782,071,918 | \$16,295,230,900 | \$513,158,982 |
| Total Const/Contracts & Expenditures 5 | \$576,641,658 | \$812,846,805 | \$757,238,439 | \$983,424,763 | \$226,186,324 |
| Est Number of Jobs Created | 4,976 | 5,017 | 13,373 | 14,518 | 1145 |
| Est Annual Dollar Value Jobs Created ⁶ | \$245,857,737 | \$326,626,768 | \$889,426,116 | \$1,487,354,041 | \$597,927,925 |
| ECONOMIC IMPACT | | | | | |
| Total Expenditures in EIR ⁷ | \$1,328,345,125 | \$1,872,982,545 | \$1,713,191,534 | \$2,274,655,024 | \$561,463,490 |
| TOTAL IMPACT: | \$1,574,202,862 | \$2,199,609,313 | \$2,602,617,650 | \$3,762,009,065 | \$1,159,391,415 |

- 1. Additional computer purchases in FY24
- 2. Includes Cell Phones and WiFi Data info added this year
- 3. Increase in total amount of personnel impacts number/value of jobs; increase in hiring in FY24 as well as pay raise and grade increases
- 4. Increase resources: Added this Fiscal year transportation equipment aircraft parts for \$163,698,559
- 5. Increase in DGMC cost for equipment/purchases; material support; O&M construction and overall obligations
- 6. Increase in Average Annual Pay for Vallejo-Fairfield-Napa, CA: (Solano/Napa Counties); used new Tool information
- 7. Increase in apppropriated funds (military, GS, WG) payroll

TRAVIS ASSETS



PART IV

FY24 Personnel

As of: 30 September 2024

| Appropriated Fund, Military | Living On-Base | Living Off-Base | Total |
|-------------------------------|----------------|-----------------|-------|
| Active Duty Air Force | 819 | 6,534 | 7,353 |
| Active Duty Navy/Marine Corps | 0 | 163 | 163 |
| Active Duty Army | 2 | 2 | 4 |
| Air Force Reserve | 0 | 2,384 | 2,384 |
| TOTAL: | 821 | 9,083 | 9,904 |

| Military Dependents | Living On-Base | Living Off-Base | Total |
|--------------------------|----------------|-----------------|-------|
| Active Duty ¹ | 2,157 | 4,265 | 6,422 |
| Reserve | <u>0</u> | 159 | 159 |
| TOTAL: | 2,157 | 4,424 | 6,581 |

| Appropriated Fund, Civilian | |
|-------------------------------------|-------|
| General Schedule/Wage Grade | 2,306 |
| Veteran's Affairs Outpatient Clinic | 106 |
| TOTAL: | 2,412 |

| Non-Appropriated Fund, Contract Civilians and Private Business | |
|--|--------|
| Civilian NAF | 319 |
| Base Exchange | 241 |
| Corporation/Contract Personnel: | |
| American Red Cross ² | 1 |
| TRIAD Logistics Services Corporation | 23 |
| Pride Industries | 135 |
| CymSTAR | 21 |
| Facility Services Management, Inc. | 89 |
| Veteran's Affairs Outpatient Clinic (non-GS) | 114 |
| Vertex Aerospace ³ | 29 |
| Boeing Company ⁴ | 0 |
| Private Businesses on Base: | |
| Travis Credit Union ⁵ | 10 |
| Armed Forces Bank ⁶ | 0 |
| Balfour Beatty Communities | 36 |
| United States Postal Office | 2 |
| TOTAL: | 1,020 |
| TOTAL PERSONNEL: | 19,917 |

- 1. Dependents data source of input is DEERS/RAPIDS system
- 2. American Red Cross has one full time employee and twenty-one volunteers (FY23)
- 3. No updates data as of FY23
- 4. No updates data as of FY23
- 5. Data provided from manager Mr. Eval;
- 6. Armed Forces no longer at Travis

FY24 Description of Capital Assets

As of: 30 September 2024

| Land | Acres |
|-----------------------|------------|
| Fee Owned | 5,341 |
| Easement/Right of Way | 1,348 |
| Off-base Sites | <u>346</u> |
| TOTAL: | 7,035 |

| Industrial Buildings | Buildings | Square Feet |
|----------------------|-----------|-------------|
| TOTAL: | 420 | 6,623,600 |

| Housing | Buildings | Units | Capacity (Pers) |
|-------------------------------|-----------|-----------|-----------------|
| Privatized Family Housing | 0^{1} | 1,274 | 5,112 |
| Dormitories | 17 | 1,212 | 1,212 |
| Visiting Quarters: | 10 | 478 | 597 |
| Temporary Lodging Facilities: | <u>7</u> | <u>82</u> | <u>246</u> |
| TOTAL: | 34 | 3,046 | 7,167 |

| Miscellaneous | Radios | Comp | uters | Cell Phones | Pagers | Vehicles |
|---------------|--------|-------|----------|-------------|-----------|------------|
| Owned | | 1,799 | 11,938 | 425 | - | 508 |
| Leased | | | <u>0</u> | <u>0</u> | <u>59</u> | <u>283</u> |
| TOTAL: | | 1,799 | 11,938 | 425 | 59 | 791 |

- 1. Not AF-owned, not on RP records as part of building total
- 2. Vehicle difference is due to new inventory system being utilized; converted from Logistics Integrated Management System Enterprise View (LIMS-EV) to the Defense Property Accountability System (DPAS)/turn-in; Radios owned added FY24 per 60 CS report

FY24 Value of Resources and Expenditures

As of: 30 September 2024

| US Air Force Aircraft | Quantity | Value |
|---|-----------|------------------|
| C-5 | 18 | \$4,299,999,984 |
| KC-46 ¹ | 9 | \$2,112,000,000 |
| C-17 | <u>13</u> | \$2,860,000,000 |
| TOTAL: | 40 | \$9,271,999,984 |
| Assets | | |
| Equipment (APF): | | |
| Simulators (Aircrew Training) | | \$90,000,000 |
| Simulators (Aircraft Maintenance) | | \$52,000,000 |
| Vehicles | | \$153,350,632 |
| Medical | | \$136,683,524 |
| Medical (War Reserve Materiel) | | \$68,008 |
| APF Sub-total: | | \$432,102,164 |
| NAF Sub-total: | | \$7,961,871 |
| Equipment Total: | | \$440,064,035 |
| Capital Assets (Land and Buildings): ² | | \$5,119,440,767 |
| TOTAL ASSETS: | | \$5,559,504,802 |
| Inventories | | |
| Supply Stock Items | | \$118,151,216 |
| Medical Supply Items (War Reserve Materiel) | | \$1,758,908 |
| Base Exchange | | \$15,398,383 |
| Commissary | | \$1,448,100 |
| NAF | | <u>\$150,382</u> |
| TOTAL: | | \$136,906,988 |
| Retail Sales | | |
| Base Exchange | | \$59,582,489 |
| Commissary | | \$42,859,903 |
| NAF Activities | | \$6,160,589 |
| TOTAL: | | \$108,602,981 |
| Fiscal Year 2024 Obligations | | |
| Operations & Maintenance | | \$139,332,552 |
| Transportation Working Capital Fund | | \$258,860,698 |
| Partners ³ | | \$68,320,395 |
| David Grant Medical Center ⁴ | | \$588,003,940 |
| Transportation Equip (Aircraft Parts) | | \$163,698,559 |
| TOTAL: | | \$1,218,216,145 |
| TOTAL VALUE OF RESOURCES & EXPENDITURES | | \$16,295,230,900 |

- 1. KC 46 9 of 24 on Travis; value based on KC10 amounts
- 2. Real Property Control Ledger in which previously (prior to transition into TRIRIGA) was titled Total Cost Basis, is now obsolete. According to guidance from Real Property Installation Transaction Team, Air Force is now using Plant Replacement Value (PRV) as the Capital Asset Cost. All capital asset costs Air Force Wide for installations that have transitioned out of ACES and into TRIRIGA were computed so that PRV calculations would be consistent AF wide
- 3. Partners 621 CRW, 349 AMW, CEMIRT, DCS Travis, DCS San Diego
- 4. DGMC info is not from SOF; use the total obligations provided by DGMC on the 60 MDG Supply Tool; not all of their obligations are in DEAMS/LEGACY

ORGANIZATIONAL LISTINGS



PART V

FY 2024 ORGANIZATIONS

As of: 30 September 2024

| 60th Air Mobility Wing Headquarters | IC |
|---|----|
| 60th Air Mobility Wing Director of Staff (60 AMW/DS) | [C |
| 60th Comptroller Squadron (60 CPTS) | [C |
| 60th Air Mobility Wing Chaplain (60 AMW/HC) | [C |
| 60th Air Mobility Wing Inspector General (60 AMW/IG) | [C |
| 60th Air Mobility Wing Judge Advocate General (60 AMW/JA) AM | [C |
| 60th Air Mobility Wing Safety Office (60 AMW/SE) | [C |
| 60th Air Mobility Wing Plans (60 AMW/XP) | [C |
| 60th Air Mobility Wing Command Post (60 AMW/CP) | [C |
| 60th Air Mobility Wing Public Affairs (60 AMW/PA) | [C |
| 60th Air Mobility Wing Protocol (60 AMW/CCP) | [C |
| 60th Air Mobility Wing Equal Opportunity (60 AMW/EO) | [C |
| 60th Air Mobility Wing History Office (60 AMW/HO) | [C |
| 60th Air Mobility Wing Air Museum (60 AMW/CVH) | [C |
| 60th Air Mobility Wing Treaty Compliance (60 AMW/CCT) AM | |
| 60th Air Mobility Wing Retiree Activities Office (60 AMW/CVR) | [C |
| 60th Mission Support Group (60 MSG) | (C |
| 60th Civil Engineer Squadron (60 CES) | IC |
| 60th Communications Squadron (60 CS) | [C |
| 60th Contracting Squadron (60 CONS) | [C |
| 60th Logistics Readiness Squadron (60 LRS) | [C |
| 60th Force Support Squadron (60 FSS) | [C |
| 60th Security Forces Squadron (60 SFS) | [C |

| Host Organization Command | Command |
|--|---------|
| 60th Maintenance Group (60 MXG) | AMC |
| 60th Aircraft Maintenance Squadron (60 AMXS) | AMC |
| 660th Aircraft Maintenance Squadron (660 AMXS) | AMC |
| 860th Aircraft Maintenance Squadron (860 AMXS) | AMC |
| 60th Maintenance Squadron (60 MXS) | AMC |
| 60th Maintenance Operations (60 MXO) | AMC |
| 60th Aerial Port Squadron (60 APS) | AMC |
| 60th Operations Group (60 OG) | AMC |
| 60th Operations Support Squadron (60 OSS) | AMC |
| 6th Air Refueling Squadron (6 ARS) | AMC |
| 9th Air Refueling Squadron (9 ARS) | AMC |
| 21st Airlift Squadron (21 AS) | AMC |
| 22d Airlift Squadron (22 AS) | AMC |
| 60th Medical Group (60 MDG) | AMC |
| 60th Aerospace Medicine Squadron (60 AMDS) | AMC |
| 60th Dental Squadron (60 DS) | AMC |
| 60th Medical Operations Squadron (60 MDOS) | AMC |
| 60th Medical Support Squadron (60 MDSS) | AMC |
| 60th Surgical Operations Squadron (60 SGCS) | AMC |
| 60th Medical Diagnostics & Therapeutics Squadron (60 MDTS) | AMC |
| 60th Inpatient Operations Squadron (60 IPTS) | AMC |
| Partner Organizations | Command |
| Air Force | |
| 621st Contingency Response Wing (621 CRW) | AMC |
| 821st Contingency Response Group (821 CRG) | AMC |
| 821st Contingency Response Squadron (821 CRS) | AMC |
| 821st Contingency Response Support Squadron (821 CRSS) | AMC |
| 921st Contingency Response Squadron (921 CRS) | AMC |
| 621st Air Mobility Advisory Group (621 AMAG) | AMC |
| 321st Air Mobility Operations Squadron (321 AMOS) | AMC |
| 571st Mobility Support Advisory Squadron (571 MSAS) | AMC |
| | |

| 349th Air Mobility Wing (Reserve) (349 AMW) | AFRC |
|---|---|
| 349th Air Mobility Wing Chaplain (349 AMW/HC) | AFRC |
| 349th Air Mobility Wing Command Post (349 AMW/CP) | AFRC |
| 349th Air Mobility Wing Comptroller (349 AMW/FM) | AFRC |
| 349th Air Mobility Wing Inspector General (349 AMW/IG) | AFRC |
| 349th Air Mobility Wing Staff Judge Advocate (349 AMW/JA) | AFRC |
| 349th Air Mobility Wing Equal Opportunity (349 AMW/EO) | AFRC |
| 349th Air Mobility Wing Historian (349 AMW/HO) | AFRC |
| 349th Air Mobility Wing Public Affairs (349 AMW/PA) | AFRC |
| 349th Air Mobility Wing Recruiting (349 AMW/RS) | AFRC |
| 349th Air Mobility Wing Safety (349 AMW/SE) | AFRC |
| 349th Air Mobility Wing Plans (349 AMW/XP) | AFRC |
| 349th Mission Support Group (349 MSG) | AFRC |
| 45th Aerial Port Squadron (45 APS) | AFRC |
| 55th Aerial Port Squadron (55 APS) | AFRC |
| 82nd Aerial Port Squadron (82 APS) | AFRC |
| 349th Civil Engineering Squadron (349 CES) | AFRC |
| 349th Logistics Readiness Squadron (349 LRS) | AFRC |
| 349th Force Support Squadron (349 FSS) | AFRC |
| 349th Security Forces Squadron (349 SFS) | AFRC |
| | |
| 349th Maintenance Group (349 MXG) | AFRC |
| 349th Maintenance Group (349 MXG) 349th Aircraft Maintenance Squadron (349 AMXS) | AFRC AFRC |
| | |
| 349th Aircraft Maintenance Squadron (349 AMXS) | AFRC |
| 349th Aircraft Maintenance Squadron (349 AMXS) 349th Maintenance Squadron (349 MXS) | AFRC AFRC |
| 349th Aircraft Maintenance Squadron (349 AMXS) 349th Maintenance Squadron (349 MXS) 749th Aircraft Maintenance Squadron (749 AMXS) | AFRC AFRC AFRC |
| 349th Aircraft Maintenance Squadron (349 AMXS) 349th Maintenance Squadron (349 MXS) 749th Aircraft Maintenance Squadron (749 AMXS) 945thAircraft Maintenance Squadron (945 AMXS) 349th Medical Group (349 MDG) | AFRC AFRC AFRC AFRC |
| 349th Aircraft Maintenance Squadron (349 AMXS) 349th Maintenance Squadron (349 MXS) 749th Aircraft Maintenance Squadron (749 AMXS) 945thAircraft Maintenance Squadron (945 AMXS) | AFRC AFRC AFRC AFRC |
| 349th Aircraft Maintenance Squadron (349 AMXS) 349th Maintenance Squadron (349 MXS) 749th Aircraft Maintenance Squadron (749 AMXS) 945thAircraft Maintenance Squadron (945 AMXS) 349th Medical Group (349 MDG) 349th Aerospace Medicine Squadron (349 AMDS) | AFRC AFRC AFRC AFRC AFRC |
| 349th Aircraft Maintenance Squadron (349 AMXS) 349th Maintenance Squadron (349 MXS) 749th Aircraft Maintenance Squadron (749 AMXS) 945thAircraft Maintenance Squadron (945 AMXS) 349th Medical Group (349 MDG) 349th Aerospace Medicine Squadron (349 AMDS) 349th Aeromedical Staging Squadron (349 ASTS) | AFRC AFRC AFRC AFRC AFRC |
| 349th Aircraft Maintenance Squadron (349 AMXS) 349th Maintenance Squadron (749 AMXS) 749th Aircraft Maintenance Squadron (749 AMXS) 945thAircraft Maintenance Squadron (945 AMXS) 349th Medical Group (349 MDG) 349th Aerospace Medicine Squadron (349 AMDS) 349th Aeromedical Staging Squadron (349 ASTS) 349th Medical Squadron (349 MDS) 349th Operations Group (349 OG) | AFRC AFRC AFRC AFRC AFRC AFRC AFRC AFRC |
| 349th Aircraft Maintenance Squadron (349 AMXS) 349th Maintenance Squadron (749 AMXS) 749th Aircraft Maintenance Squadron (749 AMXS) 945thAircraft Maintenance Squadron (945 AMXS) 349th Medical Group (349 MDG) 349th Aerospace Medicine Squadron (349 AMDS) 349th Aeromedical Staging Squadron (349 ASTS) 349th Medical Squadron (349 MDS) 349th Operations Group (349 OG) 70th Air Refueling Squadron (70 ARS) | AFRC AFRC AFRC AFRC AFRC AFRC AFRC |
| 349th Aircraft Maintenance Squadron (349 AMXS) 349th Maintenance Squadron (749 AMXS) 749th Aircraft Maintenance Squadron (749 AMXS) 945thAircraft Maintenance Squadron (945 AMXS) 349th Medical Group (349 MDG) 349th Aerospace Medicine Squadron (349 AMDS) 349th Aeromedical Staging Squadron (349 ASTS) 349th Medical Squadron (349 MDS) 349th Operations Group (349 OG) 70th Air Refueling Squadron (70 ARS) 79th Air Refueling Squadron (79 ARS) | AFRC AFRC AFRC AFRC AFRC AFRC AFRC AFRC |
| 349th Aircraft Maintenance Squadron (349 AMXS) 349th Maintenance Squadron (749 AMXS) 749th Aircraft Maintenance Squadron (749 AMXS) 945thAircraft Maintenance Squadron (945 AMXS) 349th Medical Group (349 MDG) 349th Aerospace Medicine Squadron (349 AMDS) 349th Aeromedical Staging Squadron (349 ASTS) 349th Medical Squadron (349 MDS) 349th Operations Group (349 MG) 70th Air Refueling Squadron (70 ARS) 79th Air Refueling Squadron (79 ARS) 301st Airlift Squadron (301 AS) | AFRC AFRC AFRC AFRC AFRC AFRC AFRC AFRC |
| 349th Aircraft Maintenance Squadron (349 AMXS) 349th Maintenance Squadron (749 AMXS) 749th Aircraft Maintenance Squadron (945 AMXS) 945thAircraft Maintenance Squadron (945 AMXS) 349th Medical Group (349 MDG) 349th Aerospace Medicine Squadron (349 AMDS) 349th Aeromedical Staging Squadron (349 ASTS) 349th Medical Squadron (349 MDS) 349th Operations Group (349 OG) 70th Air Refueling Squadron (70 ARS) 79th Air Refueling Squadron (79 ARS) 301st Airlift Squadron (301 AS) 312th Airlift Squadron (312 AS) | AFRC AFRC AFRC AFRC AFRC AFRC AFRC AFRC |
| 349th Aircraft Maintenance Squadron (349 AMXS) 349th Maintenance Squadron (749 AMXS) 749th Aircraft Maintenance Squadron (749 AMXS) 945thAircraft Maintenance Squadron (945 AMXS) 349th Medical Group (349 MDG) 349th Aerospace Medicine Squadron (349 AMDS) 349th Aeromedical Staging Squadron (349 ASTS) 349th Medical Squadron (349 MDS) 349th Operations Group (349 MG) 70th Air Refueling Squadron (70 ARS) 79th Air Refueling Squadron (79 ARS) 301st Airlift Squadron (301 AS) | AFRC AFRC AFRC AFRC AFRC AFRC AFRC AFRC |
| 349th Aircraft Maintenance Squadron (349 AMXS) 349th Maintenance Squadron (749 AMXS) 749th Aircraft Maintenance Squadron (749 AMXS) 945thAircraft Maintenance Squadron (945 AMXS) 349th Medical Group (349 MDG) 349th Aerospace Medicine Squadron (349 AMDS) 349th Aeromedical Staging Squadron (349 ASTS) 349th Medical Squadron (349 MDS) 349th Operations Group (349 OG) 70th Air Refueling Squadron (70 ARS) 79th Air Refueling Squadron (79 ARS) 301st Airlift Squadron (301 AS) 312th Airlift Squadron (312 AS) 349th Aeromedical Evacuation Squadron (349 AES) | AFRC AFRC AFRC AFRC AFRC AFRC AFRC AFRC |

Other Air Force Organizations/Agencies

Air Force Audit Agency (AFAA-Det. 930)
Air Force Office of Special Investigations (AFOSI-Det. 303)
373rd Training Squadron (Det.14)
USAF Band of the Golden West (BOGW)
Area Defense Council (ADC)
Western Circuit-USAF Judiciary
Civil Air Patrol (CAP), Det. 22
Civil Engineer Maintenance Inspection Repair Team (CEMIRT)
Det. 1, AMC Air Operations Squadron (AOS)
AF Medical Operations Agency (AFMOA)

Army

Travis Air Force Base Veterinarian Treatment Facility

Navy/Marine Corps

Fleet Air Recon Sq (VQ) 3 (USN) Marine Corps Shipper Service (USMC) Navy Comp Telecom Strat Comm Unit Detachment Fairfield (USN) Navy Operational Logistics Support Center Det. (USN)

Department of Defense

Armed Services Whole Blood Processing Laboratory (ASWBPL)

Defense Logistics Agency/Document Services (DLA)

Defense Commissary Agency (DeCA)

Defense Courier Station (DCS/Travis)

Defense Courier Station (DCS/San Diego)

Defense Threat Reduction Agency (DTRA)

Defense Contract Management Agency (DCMA)

Defense Investigative Services (DIS)

Defense Microelectronic Activity

Defense Wage Setting-West

Defense Office of Joint Programs and Requirements

DoD HRA (DCPAS)

Special Victim Advocacy

Department of Homeland Security

U.S. Customs & Border Security

Department of Veteran's Affairs

Veteran's Affairs Outpatient Clinic, Travis AFB

Contractors/Private Businesses

ARAMARK

American Red Cross (ARC)

Balfour Beatty Communities

Flight Safety Services Corporation (KC-10 & C-5 Aircrew Training)

PRIDE Industries

J&J Worldwide Services

Lighthouse for the Blind

Travis Credit Union

United States Postal Service (USPS)

SKE Services, Inc.

Army Air Force Exchange Service (AAFES)

American Federation of Gov Employees (AFGE)

Empire Aircraft Service Inc (Transient Alert)

Northrop Grumman (KC-10 COMBS)

The Boeing Company

Vertex Company


CymSTAR (C-5 Simulator Maintenance)

AF Legal Operations Agency Medical Cost Recovery Program (AFLOA/MCRP)

Medical Law Consultant (MLC)

United Service Organizations (USO)

FORCE STRUCTURE & DEMOGRAPHICS



PART VI

DEMOGRAPHICS¹

Travis AFB is situated on approximately 6445 acres located east of Fairfield, California. There are 420 buildings on the base equating to approximately 6,623,600 square feet. Use of these buildings vary including: Maintenance for aircraft and vehicles, Civil Engineering, Base Supply, Base Housing, Administration, Communications, and David Grant Medical Center.

Travis' workforce consists of 13,336 military members and civilian employees. There are approximately 7,520 Active-Duty personnel stationed at Travis Air Force Base: 7,348 Air Force personnel; 163 Navy/Marine Corps personnel; and 9 Army personnel. There are also 2,384 Air Force Reserve personnel stationed at Travis Air Force Base. Travis also employs approximately 3,432 civilian personnel, including personnel from the Department of Defense, Department of Homeland Security and Department of Veterans Affairs. Civilian employees are divided into six major categories: General Schedule, Wage Grade, Non-Appropriated Fund, Commissary, contractor and private business.

Notes:

1. A demographic research study recently conducted provided information on where personnel working at Travis AFB maintain their residences. This information is delineated throughout the booklet.

Active Duty Personnel (Air Force, Navy, Army, Marine Corps)

Of the 7,520 Active Duty personnel, 4,913 (65%) live in the local area.

| Location | No. of Personnel | Percent |
|------------|------------------|---------|
| Travis AFB | 2,106 | 28.0% |
| Vacaville | 726 | 9.7% |
| Fairfield | 1,665 | 22.1% |
| Suisun | 184 | 2.4% |
| Dixon | 232 | 3.1% |
| Other | 2,607 | 34.7% |
| TOTAL: | 7,520 | 100.0% |

Air Force Reserve Personnel

Of the 2,384 Air Force Reserve personnel, 630 (26%) live in the local area.

| Location | No. of Personnel | Percent |
|------------|------------------|---------|
| Travis AFB | 23 | 1.0% |
| Vacaville | 191 | 8.0% |
| Fairfield | 317 | 13.3% |
| Suisun | 46 | 1.9% |
| Dixon | 54 | 2.2% |
| Other | 1754 | 73.6% |
| TOTAL: | 2,384 | 100.0% |

Appropriated Fund Civilian Personnel (Includes DeCA & VA Clinic Personnel)

Of the 2,306 Appropriated Fund personnel, 1,365 (62%) live in the local area.

| Location | No. of Personnel | Percent |
|------------|------------------|---------|
| Travis AFB | 69 | 2.9% |
| Vacaville | 705 | 29.2% |
| Fairfield | 590 | 24.5% |
| Suisun | 87 | 3.6% |
| Dixon | 60 | 2.5% |
| Other | 901 | 37.4% |
| TOTAL: | 2,412 | 100.0% |

Non-Appropriated Fund Civilian Personnel

Of the 319 Non-Appropriated Fund personnel, 294 (92%) live in the local area.

| Location | No. of Personnel | Percent |
|------------|------------------|---------|
| Travis AFB | 60 | 18.8% |
| Vacaville | 82 | 25.7% |
| Fairfield | 107 | 33.5% |
| Suisun | 39 | 12.2% |
| Dixon | 6 | 1.9% |
| Other | 25 | 7.8% |
| TOTAL: | 319 | 100.0% |

Army-Air Force Exchange Service (AAFES) Personnel

Of the 241 AAFES personnel, 213 (88%) live in the local area.

| Location | No. of Personnel | Percent |
|------------|------------------|--------------|
| Travis AFB | 36 | 14.9% |
| Vacaville | 46 | 19.1% |
| Fairfield | 88 | 36.5% |
| Suisun | 39 | 16.2% |
| Dixon | 4 | 1.7% |
| Other | 28 | <u>11.6%</u> |
| TOTAL: | 241 | 100.0% |

Contractor/Private Business Personnel

Of the 460 Contractor/Private Business personnel, 370 (80%) live in the local area.

| Location | No. of Personnel | Percent |
|------------|------------------|---------|
| Travis AFB | 10 | 2.2% |
| Vacaville | 114 | 24.8% |
| Fairfield | 200 | 43.5% |
| Suisun | 34 | 7.4% |
| Dixon | 12 | 2.6% |
| Other | 90 | 19.6% |
| TOTAL: | 460 | 100.0% |

Composite Summary of Personnel Employed at Travis AFB

Of the 13,336 personnel employed at Travis, 7,931 (60%) live in the local area.

| Location | No. of Personnel | Percent |
|------------|------------------|---------|
| Travis AFB | 2,304 | 17.3% |
| Vacaville | 1,864 | 14.0% |
| Fairfield | 2,967 | 22.2% |
| Suisun | 429 | 3.2% |
| Dixon | 368 | 2.8% |
| Other | 5,405 | 40.5% |
| TOTAL: | 13,336 | 100.0% |



Military Retirees

Approximately 25,143 military retirees and their families reside outside the 50 mile local radius of Travis AF Force Base and earn an approximate total of \$713,885,199 in annual retirement annuities. These personnel spend about \$0.659 of each dollar earned, or approximately \$470,450,346 in their local economies.

Of the aforementioned military retirees, approximately 7,268 military retirees and their families reside in the local area. They earn an approximately total of \$213,922,456 in annual retirement annuities. These personnel spend about \$0.659 of each dollar earned, or approximately \$140,974,899 in their local economies.

| City | No. of Retirees | Earned Ann Annuities | Adjustment Factor | Spent In Community |
|------------|-----------------|----------------------|-------------------|--------------------|
| Travis AFB | 84 | \$2,088,576 | 0.659 | \$1,376,372 |
| Vacaville | 2,347 | \$66,638,371 | 0.659 | \$43,914,686 |
| Fairfield | 2,109 | \$60,079,083 | 0.659 | \$39,592,116 |
| Suisun | 624 | \$14,746,992 | 0.659 | \$9,718,268 |
| Dixon | 254 | \$6,947,408 | 0.659 | \$4,578,342 |
| Vallejo | 1,020 | \$38,016,420 | 0.659 | \$25,052,821 |
| Davis | 216 | \$8,050,536 | 0.659 | \$5,305,303 |
| Napa | 293 | \$8,370,429 | 0.659 | \$5,516,113 |
| Benicia | 154 | \$4,224,528 | 0.659 | \$2,783,964 |
| Rio Vista | 167 | \$4,760,113 | 0.659 | \$3,136,914 |
| TOTAL: | 7,268 | \$213,922,456 | | \$140,974,899 |

- 1. Information on number of military retirees/earned annual annuities was obtained from the retirees office/DEERS database It reflects the total number of military retirees within a 50 mile radius of Travis AFB Military retired pay data is pulled based on the CaC affiliations; dollars may not match to the pay file
- 2. US Coast Guard Data is included for information purposes only. USCG data is not included in DoD figures. USCG payments are made by the Department of Homeland Security and DoD does not have accurate monthly payment information



Department of Defense Civil Service Retirees

Approximately 5,144 civil service retirees and their families reside outside of the local area 50+ mile radius of Travis Air Force Base and earn an approximate total of \$169,023,043 in annual retirement annuities. These personnel spend about \$0.659 of each dollar earned, or approximately \$111,386,185 in their local economies.

Of the above number of retirees, approximately 1,175 retirees and their families reside in the local area. They earn an approximate total of \$37,092,817 in annual retirement annuities. These personnel spend about \$0.659 of each dollar earned, or approximately \$24,444,166 in their local economies.

| City | No. of Retirees | Earned Ann | Adjustment Factor | Spent In Community |
|------------|-----------------|--------------|--------------------------|---------------------------|
| Travis AFB | 14 | \$329,380 | 0.659 | \$217,061 |
| Vacaville | 120 | \$3,742,093 | 0.659 | \$2,466,039 |
| Fairfield | 399 | \$12,216,522 | 0.659 | \$8,050,688 |
| Suisun | 104 | \$2,681,756 | 0.659 | \$1,767,277 |
| Dixon | 32 | \$1,084,947 | 0.659 | \$714,980 |
| Vallejo | 293 | \$8,802,159 | 0.659 | \$5,800,623 |
| Davis | 30 | \$1,313,823 | 0.659 | \$865,809 |
| Napa | 124 | \$4,579,063 | 0.659 | \$3,017,603 |
| Benicia | 40 | \$1,588,525 | 0.659 | \$1,046,838 |
| Rio Vista | <u>19</u> | \$754,549 | 0.659 | <u>\$497,248</u> |
| TOTAL: | 1,175 | \$37,092,817 | | \$24,444,166 |

Notes:

1. Information on number of DoD Civil Service retirees was obtained from Defense Manpower Data Center Reporting System (DMDCRS). The data reflects the total number of DoD Civil service retirees within a 50 mile radius of Travis AFB and the DEERS database DMDC has stopped receiving DoD Civil service retired pay data information in 2016



DEFINITIONS

Average Propensity to Consume (APC): The portion of income spent within the Economic Impact Region (EIR). It excludes the portion of payroll that is lost to taxes, savings, withholdings, and purchases made outside the EIR or on-base. These APC factors vary for military and civilian personnel. The APC estimates used in the EIA are based on a local survey of the base population's spending habits.

<u>Economic Impact Region (EIR)</u>: The geographic area affected by the local economic impact. It is limited to those counties that fall within a 50-mile radius of the base.

Gross Income Multiplier (GIM): A statistical measure that shows the total impact of each Air Force \$1 spent in the EIR, also known as a money multiplier.

<u>Secondary Jobs Created (SJC)</u>: A statistical estimate of the number of jobs in the services, retail trade, and wholesale trade employment sectors that exist in the local area as a result of the base's presence. SJC is estimated using measures of worker productivity for the specific region.

Total Economic Impact (TEI): The entire estimated effect of expenditures on the EIR.

<u>ABBREVIATIONS</u>

AAFES Army/Air Force Exchange Service (Base Exchange/BX)

AFRC Air Force Reserve Command

AFRES Air Force Reserve
AMC Air Mobility Command
APF Appropriated Funds
BX Base Exchange

COMBS Contractor Operated Maintained Base Supply

DECA Defense Commissary Agency
DSN Defense Switching Network
FMA Financial Management Analysis

GSD General Supply Division
MSD Materiel Supply Division
NAF Non-appropriated Funds
NEI Not Elsewhere Included
O&M Operations and Maintenance

TDY Temporary Duty

TWCF Transportation Working Capital Fund

WRM War Reserve Materiel
VA Veterans' Administration

AVAILABILITY OF INFORMATION

This Economic Impact Analysis (EIA) provides key unclassified information about the resources and economic impact of Travis Air Force Base on the surrounding communities. This document is available to senior military officials, federal, state and local officials, as well as local business leaders. It is also available to visitors to the base, upon request.

The information contained in this analysis is current as of 30 September 2024, with exception of the retiree demographics and annuitant data. Photos for the section covers were obtained from the 60th AMW Public Affairs office. Informational support was provided by all Team Travis members. Additional research support was provided by Mr. Charles A. Siroin, Budget Analyst, 60th Comptroller Squadron. The project was compiled and finished by Ms. Diane M. McCary, Financial Management Analyst, 60th Comptroller Squadron.

Questions about the data contained in this project may be directed to: Capt Kyle M. Pater, 60th Comptroller Squadron, at (707) 424-8856.

